

ARTICULATED BOOM | A45E / A45EH





HIGHER STANDARDS

The A45E is our first all-electric articulated boom and part of the JCB E-TECH range. It is more productive and efficient, with zero emissions, making it ideal for indoor and outdoor use. The A45EH is our hybrid model featuring the JCB Diesel by Kohler engine alongside rechargeable batteries, ideal for use in remote locations where power isn't always accessible.







HIGHER LEVELS OF EFFICIENCY

Regenerative motors, function speed control, oscillating steering axle and joystick ergonomics make the A45E and A45EH our most efficient models to date.

HIGHER LEVELS OF MONITORING

On-screen diagnostics, JCB LiveLink, plus external mounted hose and harness routing, offer increased machine monitoring, maintenance and safety measures.





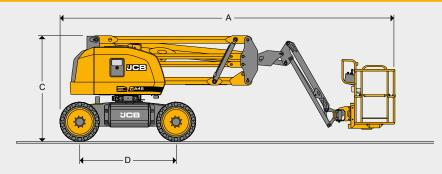
HIGHER STANDARDS OF SAFETY

We've made our articulated booms even safer with a secondary guarding system, puncture-proof tyres, slew lock and emergency override system.

HIGHER QUALITY

Resilient paint protection, rigid canopy structure and design symmetry with existing JCB products, make both machines ideal for rental companies and contractors.

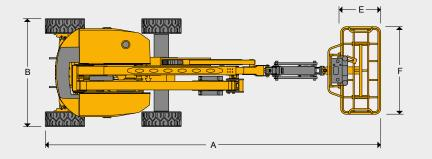
DIMENSIONS



DIMENSIONS				
			A45E	A45EH
	Weight	kg	7750	7930
Α	Length (stowed)	m	7.	04
В	Width (stowed)	m	2.	26
С	Height (stowed)	m	2.	23
D	Wheelbase	m	2.	03
	Tail swing	m	0.	12
	Ground clearance	m	0.	31

PLATE	PLATFORM				
			A45E	A45EH	
Ε	Platform length	m	0	.84	
F	Platform width	m	1	.84	
	Platform height	mn	I	.24	
	Entry type		Dro	p bar	
	Entry number			3	
	Occupancy			2	
	Capacity	kg	3	00	
	Rotation	degrees	1	60	
	Crush protection – electronic			itd	

ELECTRICS		
		A45E
Voltage	V	48
Battery make		VISION
Battery model		EVL16-400A-AM
Capacity	Ah	400
Tilt sensor setting	Degree	5

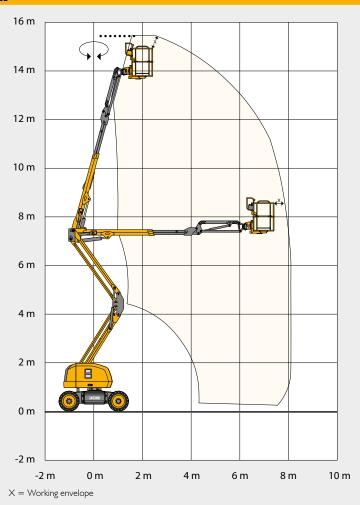


ENGINE	
	A45EH
Make	Kohler
Туре	Diesel 4 stroke, In line-3 cylinder
Model	KDW1003
Power	kW 14.8
Rated speed r	pm 3000
Turbo	-
Intercooler	-
Fuel tank capacity	res 40

DRIVELINE			
		A45E	A45EH
Drive 4WD		VD	
Max stowed speed	km/h	7.0	
Max raised speed km/h 0.87		37	
Gradeability	%	4	0

TYRES		
	A45E	A45EH
Туре	Foam fill non-marking	
Size	33x12D610	


LIFT PERFORMANCE



	A45E	A45EH
Platform height	m	13.84
Horizantal reach	m	7.47
Up and over clearance*	m	7.48
Rotation deg	rees	355
Wind speed	m/s	12.5


^{*} Up and over clearance is the max height that the basket can reach horizontally

TURNING CIRCLE



	A45E	A45EH
Туре	2\	VS
Turning radius (inside) m	2.	65
Turning radius (outside) m	4.67	
Max circle in folded position m	5.	96

LIYELINK		
	A45E	A45EH
LiveLink	S	td









ONE COMPANY, OVER 300 MACHINES.

Your nearest JCB dealer

ARTICULATED BOOM A45E / A45EH

Platform height: 7.4m Platform capacity: 300kg Platform reach: 7.4m

JCB Sales Limited, Rocester, Staffordshire, United Kingdom ST14 5JP.
Tel: +44 (0)1889 590312 Email: salesinfo@jcb.com
Download the very latest information on this product range at: www.jcb.com

©2023 JCB Sales. All rights reserved. No part of this publication may be reproduced, stored in a retrieval system, or transmitted in any form or by any other means, electronic, mechanical, photocopying or otherwise, without prior permission from JCB Sales. All references in this publication to operating weights, sizes, capacities and other performance measurements are provided for guidance only and may vary dependant upon the exact specification of machine. They should not therefore be relied upon in relation to suitability for a particular application. Guidance and advice should always be sought from your JCB Dealer. JCB reserves the right to change specifications without notice. Illustrations and specifications shown may include optional equipment and accessories. The JCB logo is a registered trademark of JC Bamford Excavators Ltd.

