

Positioners



PEMA Positioners

In welding work, positioners are convenient aids in increasing working flexibility, productivity and quality, not to mention labour motivation. The main advantage of positioner utilisation is the fact that work-pieces can always be set up to the best possible downhand welding positions. This way, welding productivity can be raised by as much as 70 percent. Welders also appreciate added ergonomic working comfort.

Extensive Range

For effective welding work, PEMA has developed a range of positioner series' which all combine modern design and reliable, efficient technology. In their design, special attention has been paid to safety-at-work and ergonomy. Convenience in use is

assured by several features such as a light remote control. PEMA positioner capacities range from 250 kilograms up to a massive 250 tonnes. From this comprehensive selection, every user can find a perfect match to fulfil his requirements.



When welding is carried out ergonomically, it results in an instant improved quality and safer working environment.



Applications and Engineering Solutions

PEMA designs and manufactures 50 – 250 ton positioners for welding of demanding and heavy work-pieces. For customised engineering solutions, a 2-axis positioner PEMA Megamaster series is often the most suitable one. Cradle design from PEMA Titan series can also be a good alternative. The welding process can be SAW, Narrow Gap, MIG or Tandem MIG. PEMA also provides integrated welding platforms and column & booms to turn the combinations into complete hard automation welding production cells.

Typical Applications for Heavy Positioners:

- Automated welding of heavy thick-walled dish ends
- Cladding of pressure vessel components
- Narrow gap and tandem narrow gap welding stations of thick-walled pressure vessels
- Foundations for wind energy plants
- Propeller housings, winches, and other shipbuilding and offshore industry components








PEMA solutions for mechanised and automatic welding ensure working safety, raise quality, and improve work motivation.



Skymaster Series

PEMA APS Skymaster positioners are the best solution for lifting, rotating and tilting heavy work-pieces with a complex geometry. The height, angle and rotating speed of the work-piece are fully adjustable, and therefore an ideal ergonomic working position can always be guaranteed. The loading capacity range is 250-35 000 kg.



PEMA APS 15000 Skymaster positioner



PEMA APS 15000 Skymaster positioner



PEMA APS 750 Skymaster positioner



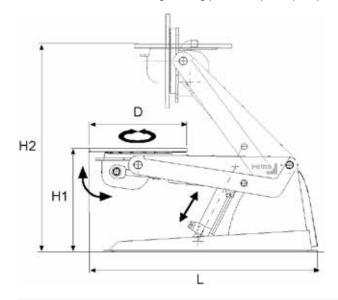
Ideal Partner for Welders

All PEMA APS 250 - 35000 positioners are equipped with adjustable rotation, tilting and height movement functions. A possibility for stepless 3-axis work-piece adjustments guarantees optimal, productive and ergonomic working positions.

Inverter-controlled AC-driven rotation movements are smooth and accurate in all loading conditions. Powerful, hydraulicallyoperated tilting and height adjustments always enable safe positioning of the work-piece into optimal welding and working positions.

The hydraulic system is equipped with in-built safety valves for hose damages. All movements are easily controlled from a handy remote controller, and the operator can monitor rotation speeds from a RPM display.

PEMA positioners are designed in a close co-operation with best professionals. PEMA's extensive experience in designing and manufacturing welding automation solutions has been a key factor in the development of PEMA positioners. The positioners are elementary tools in every welding shop, and they are effective tools in increasing welding productivity and quality.



POSITIONER FACTS:

- Fast welding in down-hand positions
- Optimized welding parameters
- Quality improvement less finishing and repairing
- Accurate, safe and ergonomic

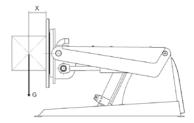
Load Calculation

Loading torques should always be calculated from the surface of the table plate to the centre of gravity of the work-piece.

When choosing positioners, the torque of the work-piece should be compared with the maximum allowable torque in the appropriate table

Rotational torque (Nm): G x Y Tilting torque (Nm): G x X





- G(N) = weight of work-piece(kg) x gravity factor approx 10 (m/s2)
- Y (m) = distance from the centre of the table plate to work-piece centre of gravity
- X (m) = distance from the surface of the table plate to work-piece centre of gravity

Options

- Foot pedal for start/stop of rotation
- Foot pedal for speed control
- External control of rotation
- · Wireless remote control

Download complete product data sheets from www.pemamek.com

Model:	APS 250	APS 750	APS 1500	APS 3500	APS 7000	APS 15000	APS 25000	APS 35000
Max. load (N)	2 500	7 500	15 000	35 000	70 000	150 000	250 000	350 000
Rotation speed (rpm)	0,2 - 4,5	0,09 - 2,0	0,07 - 1,3	0,06 - 1,3	0,05 - 1,0	0,04 - 0,75	0,02 - 0,4	0,02 - 0,4
Max. rotational torque (Nm)	80	600	1 000	2 800	9 000	18 000	40 000	55 000
Tilting / angle (deg)	man 135	hyd 135	hyd 135	hyd 135	hyd 135	hyd 135	hyd 120	hyd 120
Tilting torque (Nm)	300	1 500	3 000	7 500	14 000	70 000	175 000	280 000
Max.welding current (A)	350	700	700	700	1 400	1 400	2100	2 100
Table plate diameter (mm)	400	700	700	950	1 100	1 490	1 950	1 950
Height min-max [H1-H2] (mm)	490 - 910	720 - 1 450	770 - 1 540	980 - 1 675	1 000 - 1 855	1 300 - 2 325	1 600 - 2 860	2 000 - 3 500
Length [L] (mm)	940	1 575	1 640	2 180	2 640	3 150	4 000	4 750
Width (mm)	570	695	810	1 030	1 490	1 820	1 950	2 450



Skyhook Series

PEMA SPS Skyhook positioners are build for demanding tasks with heavy work-pieces with even the most complex product geometry. With a Skyhook, work-pieces are easily set up in a wide variety of positions. Loading capacity range is 750-10 000 kg.



PEMA SPS 1500 Skyhook positioner



PEMA SPS 5000 Skyhook positioner



PEMA SPS 3500 Skyhook positioner



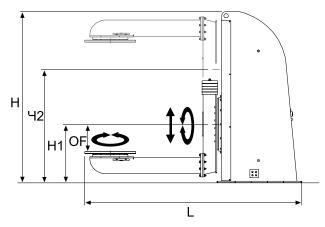
Heavy Work-Pieces with a Demanding Product Geometry

PEMA SPS 750 - 10000 Skyhook positioners are the right choice for heavy work-pieces with demanding product geometry. Typical work-pieces are e.g. tractor cabins and construction machinery parts.


Work-pieces can be adjusted in all conceivable positions with a Skyhook positioner. Usually the rotation is around their centre of gravity. This ensures that the welder's working position is always productive and ergonomically firm.

The stepless 3-axis adjusting function provides an easy access for the welder up to even the most difficult welds inside the work-pieces. Rotation of the table and tilting of the L-arm are controlled with inverter-controlled AC-drives. Height adjustment is hydraulically operated. The hydraulic system has built-in safety valves.

Every PEMA product utilises high quality components. All structures and components are of serial production and testing. Designed to the same high quality standards as PEMA roller beds and column & booms, PEMA positioners fulfil the requirements of the European EN-safety norm. All PEMA positioners are CE-marked.



Positioner can improve welding productivity up to 70%!



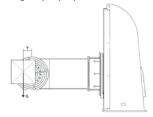
Load Calculation

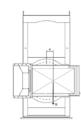
Loading torques should always be calculated from the surface of the table plate to the centre of gravity of the work-piece.

When choosing positioners, the torque of the work-piece should be compared with the maximum allowable torque in the appropriate table.

Rotational torque (Nm): G x Y

Tilting torque (Nm): G x X





- G(N) = weight of workpiece (kg) x gravity factor approx 10 (m/s2)
- Y (m) = distance from the centre of the table plate to workpiece
- X(m) = distance from the tilting axle to workpiece centre of gravity

Options

- Foot pedal for start/stop of rotation
- · Foot pedal for speed control
- External control of rotation
- · Wireless remote control


Download complete product data sheets from www.pemamek.com

Model:	SPS 750	SPS 1500	SPS 3500	SPS 5000	SPS 10000
Max load (N)	7 500	15 000	35 000	50 000	100 000
Rotation speed (rpm)	0,09 - 2,0	0,07 - 1,3	0,06 - 1,3	0,05 - 1,0	0,04 - 0,75
Max rotational torque (Nm)	600	1000	2 800	6 000	18 000
Tilting speed (rpm)	0,1 - 1,5	0,1 - 1,0	0,1 - 0,8	0,1 - 0,75	0,1 - 0,4
Max tilting torque (Nm)	1 500	3 000	6 000	10 000	20 000
Adjust. tilting axle height min-max [H1-H2] (mm)	700 - 1 500	850 - 1 650	1 100 - 1 900	1 200 - 2 200	1 900 - 2 700
Offset distance [OF] (mm)	400	400	400	500	1 000
Table plate diameter (mm)	700	700	950	1 100	1 490
Max welding current (A)	700	700	700	1 400	1 400
Max workpiece diameter (mm)	2 100	2 400	3 000	3 800	4 000
Height [H] (mm)	2 350	2 500	3 060	3 300	4 500
Length [L] (mm)	2 660	2 980	3 680	4 200	5 540
Width (mm)	1 150	1 160	1 450	1 760	2 140



Megamaster Series

PEMA FPS Megamaster positioners are most suitable in large and heavy objects handling. They have exceptional loading characteristics in both rotation and tilting, and their massive frames ensure safety at all times. Loading capacity range is 25 000-250 000 kg.



PEMA FPS 250000 Megamaster



Factory testing at PEMA plant



PEMA positioners commissioned at a customer site



Extra Large and Heavy Work-pieces

PEMA FPS 25000 – 250000 Megamaster positioners are designed and manufactured for positioning and rotating/tilting of extra large and heavy work-pieces in automated welding.

Typically, these positioners are used in pressure vessel production, for welding of shipbuilding and offshore industry components, welding and/or cladding of circumferential work-pieces, handling of extra heavy cubic frames, etc.

Features of FPS positioners are motorized inverters or servo controlled exact rotation controls, and a strengthened rotation torque and hydraulic or motorized tilting with the needed adjustments. Loading capacity in the basic FPS range varies between 25 tons and 250 tons. Work table is equipped with sturdy T-grooves in order to help clamping the work-pieces firmly. Special table designs are also available on request.

In every FPS construction, latest strength calculation programs are utilised to optimise the design and ascertain reliable and safe structures.

Every PEMA positioner model is delivered with a standard remote control unit.



PEMA offers most suitable solutions for every application. Since FPS positioners are often linked to a welding process where the work-piece movements have to be synchronised with a welding head or a column & boom, PEMA offers a complete hard automation solution to fulfil your needs and requirements.

	Model:	FPS 25000	FPS 35000	FPS 50000	FPS 80000	FPS 120000	FPS 250000
Max. load (N)		250 000	350 000	500 000	800 000	1 200 000	2 500 000
Rotation speed (rpm)		0,02 - 0,4	0,02 - 0,4	0,01 - 0,2	0,0035 - 0,35	0,0035 - 0,35	0,0035 - 0,35
Max. rotational torque (Nm)		40 000	55 000	75 000	300 000	600 000	1 250 000
Tilting / angle (deg)		hydr. 110	hydr. 110	hydr. 110	hydr. 90	hydr. 90	motor. 90
Tilting torque (Nm)		175 000	280 000	400 000	800 000	1 200 000	2 500 000
Height (mm)		2 450	2 550	2 530	4 110	4 840	5 620
Length (mm)		3 800	3 800	4 200	6 766	7 550	9 020
Width (mm)		1 950	1 950	2 380	2 900	3 670	5 050 (base)

Titan Series

PEMA CPS Titan positioners for heavy and large work-pieces with complex geometry. Loading capacities are between 25 and 250 tons.

The main feature of PEMA CPS Titan positioners is their cradletype architecture. Work-pieces can be positioned to all positions. Both rotation and tilting are motorised. Work-piece height is fixed.


Model	CPS 25000	CPS 50000	CPS 100000	CPS 250000				
Max. load (N)	250 000	500 000	1 000 000	2 500 000				
For technical information, contact us.								





Headstock and Tailstock Series

PEMA HPS Headstock and PEMA TPS Tailstock positioners are specially designed for long, revolving workpieces. A typical application includes manufacturing of wind towers and other kind of cylindrical workpieces. Loading capacities range from 3 500-40 000 kg.



PEMA HPS/TPS 40 000 positioners, a special heavy-duty application for wind energy plant tower production



PEMA HPS/TPS 1500 positioners



PEMA HPS/TPS 7000 positioners



Handling of Elongated Objects

PEMA 3500 - 40000 Headstock and Tailstock positioners are specially designed for handling of elongated objects. Trailer frames, pipes or beams are ideal for this type of positioners. For pairs, standard loading capacities range between 7 tons and 80 tons.

PEMA Headstock and Tailstock positioners are efficient and productive for circumferential welding and assembly of difficult and elongated work-pieces. Headstocks and Tailstocks are versatile, you can use a Headstock with or without a Tailstock.

Both types come with a stepless, hydraulically-operated height adjustment. Tailstocks can have motorised rail car units (R serie) for varying lengths of work-pieces. When a Tailstock is used with a rail carriage, the Headstock is equipped with a height-extension block.

For wind energy tower assembly and welding, PEMA manufactures 80 tons and 120 tons Headstock & Tailstock positioners. The wind energy models are equipped with strong hydraulic clamping of shells, longitudinal and vertical movements, and interface for integration with welding equipment.

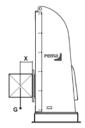
To obtain more detailed information about PEMA's engineering solutions specially for wind energy tower and foundation manufacturing, please contact us for further information.

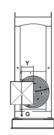
Load Calculation

Loading torques should always be calculated from the surface of the table plate to the centre of gravity of the work-piece.

When choosing positioners, the torque of the work-piece should be compared with the maximum allowable torque in the appropriate

Rotational torque (Nm): G x Y Tilting torque (Nm): G x X

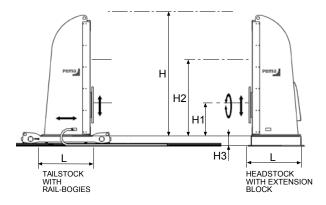




G(N) = weight of work-piece(kg) x gravity factor approx 10 (m/s2)

Y (m) = distance from the centre of the table plate to work-piece centre of gravity

X (m) = distance from the tilting axle to work-piece centre of gravity



Options

- · Rail car units for Tailstocks
- Extension blocks for Headstocks
- Foot pedal for start/stop of rotation
- Foot pedal for speed control
- · External control of rotation
- · Wireless remote control

Download complete product data sheets from www.pemamek.com

Model:	HPS 3500	TPS 3500	HPS 7000	TPS 7000	HPS 15000	TPS 15000	HPS 25000	TPS 25000	HPS 40000	TPS 40000
Max. load (N)	35 000	35 000	70 000	70 000	150 000	150 000	250 000	250 000	400 000	400 000
Rotation speed (rpm)	0,06 - 1,3		0,05 - 1,0		0,04 - 0,75		0,02 - 0,4		0,02 - 0,4	
Max. Rotational torque (Nm)	2 800		9 000		18 000		40 000		55 000	
Max. Tilting torque (Nm)	7 500	7 500	14 000	14 000	70 000	70 000	175 000	175 000	280 000	280 000
Adjustable tilting axle height min-max [H1-H2] (mm)	700-1500	700-1500	850-1650	850-1650	1200-2000	1200-2000	1400-2200	1400-2200	2600-3700	2600-3700
Table plate diameter (mm)	950	950	1 100	1 100	1 490	1 490	1 950	1 950	1 950	1 950
Height [H] (mm)	2 350	2 350	2 500	2 500	3 060	3 060	3 800	3 800	5 200	5 200
Length [L] (mm)	1 050	1 050	1 190	1 190	1 320	1 320	2 200	2 200	2 600	2 600
Width (mm)	1 150	1 150	1 160	1 160	1 490	1 490	2 040	2 040	2 500	2 500
Extension height (H3)	250	250	250	250	300	300				





Make More with PEMA Production and Welding Automation

Pemamek Oy Ltd is a world-leading specialist in designing and manufacturing welding automation systems and equipment for various industry sectors.

PEMA products utilize modern robotized and automatic welding technology, and are uncompromisingly designed to increase customer value, competitiveness and production productivity. With over 40 years of activity, Pemamek has delivered welding automation systems to over 50 countries, more than 60% of which are outside of Europe.

PEMA systems and comprehensive customer support services are specifically engineered for the following industries:

- Heavy fabrication industry
- Mobile machinery
- Civil steel construction
- Shipbuilding and offshore
- Industrial boilers
- Wind energy
- Process and nuclear

The time to start welding automation is now!

Make More.



PEMAMEK OY LTD

Lamminkatu 47, FI-32200 Loimaa, Finland Tel: +358 2 760 771 info@pemamek.com www.pemamek.com